






<section-header><section-header><section-header><section-header><text><text><text><text>



2





		FULL	MODEM (	Cable		
DCE Device (Modem)				DTE Device (Computer)		
Pin #	RS-232 Signal Names		Signal Direction	Pin #	RS-232 Signal Names	
1	Carrier Detector (DCD)	CD		1	Carrier Detector (DCD)	CD
2	Receive Data (Rx)	RD	1	2	Receive Data (Rx)	RD
3	B Transmit Data (Tx)	TD		3	Transmit Data (Tx)	TD
4	Data Terminal Ready	DTR	$\leftarrow \rightarrow$	4	Data Terminal Ready	DTR
5	Signal Ground/Common (SG)	GND	↔	5	Signal Ground/Common (SG)	GND
e	5 Data Set Ready	DSR		6	Data Set Ready	DSR
7	Request to Send	RTS	$ \longrightarrow $	7	Request to Send	RTS
٤	Clear to Send	CTS	X	8	Clear to Send	CTS
9	Ring Indicator	RI	1	9	Ring Indicator	RI
Soldered to DB9 Metal - Shield FGN		FGND	$\leftrightarrow$	Soldered to DB9 Metal - Shield		FGND







